

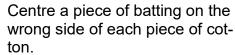
Soup Bowl Cozy for the Microwave

Designed and written by Yvette Chilcott www.sewwhatyvette.com


All supplies MUST be 100% cotton with no scrim!


Cut:

2 pieces outer fabric, 10" square 2 pieces batting, 9 inches square

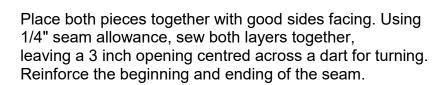


With a slightly long stitch sew each pair diagonally from corner to corner.





Now make 4 darts in each piece. Fold 1 piece in half as shown and mark 2 1/2" down from the edge of the fabric and 3/4" in from the edge. Make 4 darts on each piece. Trim seam allowances to 1/4".



Clip the corners and turn to the right side.

Top stitch all around about 1/8" from the edge which closes







